Journal of Clinical and Medical Images

Review Article

ISSN: 2640-9615 | Volume 8

Etonogestrel Subdermal Implant in Adolescents: Everything We Should Know to Conduct Proper Counselling

Received: 26 Oct 2024

Accepted: 09 Nov 2024

Published: 13 Nov 2024

J Short Name: JCMI

Messina A1*, Elmotarajji S1, Leo L2 and Masturzo B1

¹Department of Obstetrics and Gynecology, University Hospital degli Infermi, Ponderano, Italy ²Department of Obstetrics and Gynecology, Hospital Beauregard, AUSL Valleè d'Aoste, Aosta, Italy

*Corresponding author:

Alessandro Messina, Department of Obstetrics and Gynecology, University Hospital degli Infermi, Ponderano, Italy

Keywords:

Etonogestrel; Subdermal implant; Contraception; Adolescents

Copyright:

©2024 Messina A, This is an open access article distributed under the terms of the Creative Commons Attribution License, which permits unrestricted use, distribution, and build upon your work non-commercially.

Citation:

Messina A, Etonogestrel Subdermal Implant in Adolescents: Everything We Should Know to Conduct Proper Counselling. J Clin Med Img. 2024; V8(6): 1-7

1. Abstract

Sexual education and access to contraceptives are crucial in reducing the economic, health, and social burdens of unplanned pregnancies among adolescents. Adolescence, defined by the World Health Organization (WHO) as the transition period between childhood and adulthood, spans from ages 10 to 19. Given the significance of reproductive decisions made during this phase, it is essential to closely monitor sexual activity and contraceptive use among young people. However, despite progress, adolescents continue to face considerable challenges in accessing and effectively using contraceptive methods.

LARCs, including the Etonogestrel (ENG) implant, have been recognized for their ability to significantly reduce maternal and neonatal mortality and morbidity, as well as decrease the incidence of unsafe abortions

Access to adequate counseling and effective contraceptive services can profoundly impact young people's lives, preventing unplanned pregnancies and promoting optimal sexual and reproductive health. This review aims to identify barriers and opportunities to optimize contraceptive counseling and improve access and use of ENG implants among adolescents.

2. Introduction

Sexual education and access to contraceptives are crucial in reducing the economic, health, and social burdens of unplanned pregnancies among adolescents [1,2]. Adolescence, defined by the World Health Organization [WHO] as the transition period between

childhood and adulthood, spans from ages 10 to 19 [1]. Given the significance of reproductive decisions made during this phase, it is essential to closely monitor sexual activity and contraceptive use among young people. However, despite progress, adolescents continue to face considerable challenges in accessing and effectively using contraceptive methods. Unplanned pregnancies among adolescents have significant economic and social consequences for society as a whole [2]. Additionally, it is estimated that approximately 3.9 million unsafe abortions occur annually among girls aged 15 to 19, contributing substantially to maternal mortality and morbidity as well as long-term health issues [3]. In 2019, 55% of unplanned pregnancies among adolescents ended in abortion [4]. Contraceptive use and sexual behavior are key determinants in the rates of unplanned pregnancies among youth. A high percentage of adolescents reported using a contraceptive method during their first sexual encounter, with rates of 79% among those who initiated sexual activity between ages 15 and 16, and 83% among those aged 17 to 19 [5]. However, between 2017 and 2019, only 22.1% of sexually active adolescents used a highly or moderately effective contraceptive method during their most recent sexual encounter, well below the target of 36.8% [6]. These data indicate a need for further efforts to improve the adoption of effective contraceptive methods among youth. The reduction in unplanned pregnancies among adolescents has been largely attributed to increased use of contraceptives, with a notable rise in the adoption of long-acting reversible contraceptives [LARCs], such as the etonogestrel subcutaneous implant [ENG]. LARCs, including the ENG implant, have been recognized for their ability to significantly reduce maternal and neonatal mortality and morbidity, as well as decrease the incidence of unsafe abortions [10].

From 2000 to 2020, the use of modern contraceptive methods increased from 663 million to 851 million users, with a projected additional 70 million users by 2030 [7]. During the same period, LARC adoption among adolescents grew from 0.4% to 19.2%, with the use of the ENG implant rising from 0.1% to 13.3% [8]. Despite these encouraging statistics on LARC adoption, the rates of unplanned pregnancies among adolescents remain high, indicating that significant challenges persist in ensuring equitable access and effective use of ENG implants among this population. LARCs are particularly effective in preventing unintended pregnancies among adolescents, being 40 times more effective than oral contraceptives, as their efficacy does not depend on user adherence [10]. The American College of Obstetrics and Gynecology [ACOG], the American Academy of Pediatrics [AAP], the Centers for Disease Control and Prevention [CDC], and the Society of Family Planning recommend LARCs, including etonogestrel implants, as first-line contraceptive options for adolescents [12–15]. These methods, often referred to as «forgettable contraceptives,» provide an option that requires no ongoing intervention after insertion and maintains its effectiveness for years, making them ideal for young people who may struggle with daily contraceptive routines [12,13]. Existing literature on the use of contraceptive implants among adolescents highlights good acceptability and continuity rates similar to those observed in adults [12]. The United Nations 2030 Agenda emphasizes the importance of ensuring universal access to sexual and reproductive health services, including family planning, information, and education, with the integration of reproductive health into national strategies and programs [goal 3.7] [9]. This ambitious goal reflects the need for ongoing commitment to improving access to reproductive health services and reducing disparities. Despite this regulatory framework, adolescents often hesitate to seek healthcare for contraception due to concerns about pelvic exams, cultural taboos, prevalent biases, and fears about side effects. These factors can lead to improper use of contraceptives and, consequently, reduced effectiveness. ACOG and AAP guidelines recommend a reproductive health visit between ages 13 and 15, aimed at establishing trust with the healthcare provider and discussing the most appropriate contraceptive options. It is crucial that during contraceptive counseling, adolescents are empowered to make informed decisions free from external pressures. Addressing specific barriers, such as confidentiality, cost, and concerns about pelvic exams, is essential to improving access to contraceptives [11]. Access to adequate counseling and effective contraceptive services can profoundly impact young people's lives, preventing unplanned pregnancies and promoting optimal sexual and reproductive health [17]. This review aims to identify barriers and opportunities to optimize contraceptive counseling and improve access and use of ENG implants among adolescents.

3. Etonogestrel Subdermal Implant for Contraception: Mechanism of Action

The etonogestrel subcutaneous implant [ENG], marketed under the names Implanon and Nexplanon, is classified as a long-acting reversible contraceptive [LARC]. This progestin is specifically indicated for pregnancy prevention. It is a radiopaque rod, measuring 4 cm \times 2 mm, containing 68 mg of etonogestrel, preloaded in a single-use applicator syringe (Figure 1). The implant is inserted subcutaneously, specifically into the inner aspect of the non-dominant arm. Ideally, insertion should occur within the first 5 days of a typical 28-day menstrual cycle, which ensures that no additional contraceptive measures are needed. However, if insertion takes place at a different time in the cycle, it is recommended to use an additional contraceptive method for at least 7 days. The insertion site is located above the triceps muscle, approximately 8-10 cm [3-4 inches] from the medial condyle of the humerus and 3-5 cm [1.25-2 inches] posterior to the groove between the biceps and triceps muscles. This specific location is chosen to avoid the risk of damaging major blood vessels and nerves present in the groove, thus ensuring a safe and effective insertion of the implant (Figure 2) [1]. All healthcare professionals performing the insertion and/or removal of ENG must receive instruction and training before carrying out these procedures [2,3].

This contraceptive primarily works by inhibiting ovulation and inducing changes in cervical mucus and the endometrium. However, subcutaneous implants release their progestin systemically and therefore are able to suppress gonadotropin secretion and follicular maturation. Studies report a clinical efficacy rate of 100% and a Pearl Index ranging from 0 to 1.4 [4–6]. A key feature of the subcutaneous contraceptive implant, as with any Long-Acting Reversible Contraceptive [LARC] method, is its immediate reversibility and lack of impact on future fertility [2]. Etonogestrel implants are effective for 3 years, maintaining high reliability even for an additional year beyond the FDA-approved duration [7].

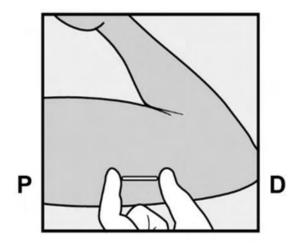


Figure 1: Area of placement of a subcutaneous contraceptive implant in the arm

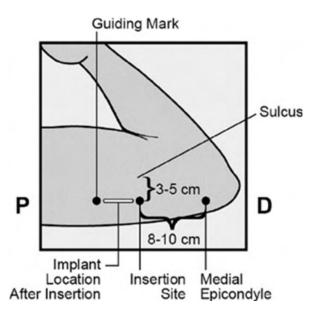


Figure 2: Etonogestrel implant insertion site. P = proximal (toward the shoulder); D = distal (toward the elbow)

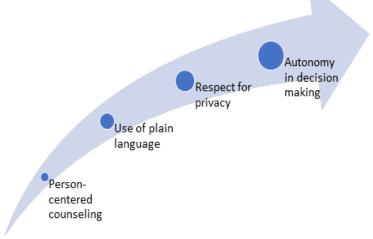


Figure 3: Key Elements for Effective Contraceptive Counseling

4. Etonogestrel Subdermal Implant: Lights and Shadows

Etonogestrel implants represent a highly effective contraceptive solution for adolescents, but their acceptance is sometimes hindered by side effects.

5. Abnormal Uterine Bleeding [AUB]

Changes in menstrual bleeding patterns associated with the use of the ENG implant are common. In the literature, abnormal uterine bleeding [AUB] is the most studied and documented side effect, frequently cited as the primary reason for treatment discontinuation. Evidence suggests a correlation between younger age among adolescents, lower BMI, and an increased risk of AUB [8–13]. This phenomenon may be explained by the fact that AUB is more common with higher serum concentrations of etonogestrel; therefore, a lower BMI could be associated with higher serum levels, which might account for the observed relationship [14]. Despite this, more than 50% of patients have retained the implant up to a year after insertion [15]. In the study by Tsevat et al., 29% of adolescents and young adults developed amenorrhea after one year of using the contraceptive implant, with obese patients having twice the likelihood of experiencing it. Although no other baseline characteristics were significantly associated with amenorrhea, those who were amenorrheic at three months were more likely to remain so at 12 months [16]. Previous studies have confirmed that a high BMI is linked to fewer episodes of irregular bleeding and a higher risk of amenorrhea, likely due to the influence of endogenous estrogens on endometrial stability [17,18].

6. Body Weight and Body Max Index [BMI]

In a retrospective cohort study, Romano et al. examined 197 adolescents using the ENG implant over a 24-month period and found no statistically significant increases in weight or changes in BMI compared to the control group. However, 6.3% of the adolescents [n=3] reported weight gain as the primary reason for early removal of the device [17]. Scott et al., analyzing the same population over a 6-18 month period, observed that adolescents with obesity experienced a threefold increase in BMI compared to those who were overweight or of normal weight [18,19].

It is important to consider that weight gain is a normal aspect of adolescent growth and development, often influenced by lifestyle changes typical of this phase, such as increased sedentary behavior and less healthy dietary habits, including a higher consumption of «fast food,» which can contribute to obesity.

7. Incorrect Insertion, Breakage, and Bending of the Implant

Although rare, complications such as overly deep insertion, breakage, and bending of the implant can occur. Etonogestrel implants are radiopaque devices, which allows for their localization using X-rays. However, the risk of implant breakage increases if subjected to significant forces, such as those resulting from contact sports or collisions [20].

8. Pregnancy During the use of ENG Implants

Although ectopic pregnancies are rare, some literature suggests that users of the ENG implant may have a higher likelihood of experiencing an ectopic pregnancy compared to women who do not use any contraceptive method [21].

9. Postpartum Contraception

The use of the ENG implant immediately after childbirth is considered both acceptable and effective for adolescents. Immediate insertion of the contraceptive implant offers significant economic savings by reducing the risk of closely spaced pregnancies, which is particularly relevant for this population group. Closely spaced pregnancies can lead to worse socioeconomic outcomes, poor health conditions, and complications arising from unsafe abortions [22]. Additionally, a positive association has been observed between postpartum implant insertion and significantly lower rates of postpartum depression [25–29].

10. Pain During Contraceptive Implant Insertion

Pain perception during the insertion of the etonogestrel-based device has been studied in a pilot study by Benstianov et al., which evaluated a cohort of 30 adolescent patients. The study found that the pain experienced during insertion was generally mild [23]. However, moderate levels of pre-procedure anxiety were noted [23,24].

11. Systemic Hormonal Effects

The subdermal implant releases etonogestrel systemically, which can increase the risk of systemic adverse effects. Commonly reported adverse effects include allergies, breast pain, headaches, mood disturbances, and perceived worsening of chronic conditions such as nausea and dizziness. Other effects may involve intolerance to a foreign body, a desire for a break from hormones, or feeling influenced by family pressure regarding health, contraception, or sexual choices. Additionally, damage to the implant may occur due to sports activities or trauma to the arm. Some individuals may choose to discontinue the device due to a lack of sexual activity at that time.

Approximately 14% of users report worsening acne. However, less than 2% of users decide to stop using the implant due to this side effect [25,26].

12. Comorbid Chronic Conditions

Adolescents with polycystic ovary syndrome [PCOS] may consider the ENG implant not only as a contraceptive method but also for endometrial protection. Although there are few specific studies on adolescents with chronic conditions [e.g., endometriosis, PCOS], available data show that in the PCOS population, the continuation rate of the implant at 12 months is 77%. This result is similar to that observed among sexually active adolescents using the implant for contraception, indicating that the ENG implant is highly accepted in both populations [27].

Furthermore, a study conducted on young women with type 1 diabetes using ENG implants demonstrated a slight but significant reduction in total cholesterol, HDL, and triglyceride levels compared to adolescents using oral contraceptives [28].

13. Contraceptive Counselling in Adolescents: the Importance of Counselling Appropriateness

Appropriate counseling plays a crucial role in ensuring that adolescents receive accurate and comprehensive information about available contraceptive methods, promoting informed and safe choices [22,29]. A well-structured approach allows young women to more accurately consider the risk of method failure while deciding which method is best suited for them. Addressing the safety and efficacy of ENG implants with adolescents and facilitating access by removing informational and economic barriers are key recommendations highlighted in the literature [35]. In the Contraceptive CHOICE Project, for example, 72% of adolescent participants chose these devices when provided with evidence-based counse-United Prime Publications. LLC., clinandmedimages.com ling and free, easy access to all available contraceptive methods [30]. This demonstrates how appropriate counseling can positively impact adolescents' contraceptive choices. Each visit should be seen as an opportunity to discuss reproductive life plans and, therefore, as an opportunity to reassess contraceptive use. Finally, young women who have used the etonogestrel implant for the FDA-approved duration can continue using these methods for at least an additional year without fearing a loss of efficacy.

However, there are also some barriers to the use of ENGs, summarized in Table 1. One of the most critical aspects of contraceptive counseling for adolescents involves managing expectations and concerns regarding potential side effects. For example, abnormal uterine bleeding is one of the most common concerns associated with implant use and may discourage some adolescents from using these methods. It is essential that healthcare providers openly discuss these issues, offering evidence-based information to alleviate concerns and promote informed use of ENG implants. Additionally, it has been observed that adolescents using ENG implants are 60% less likely to use condoms compared to those using oral contraceptives [31]. However, it has been identified that the ENG implant does not protect against sexually transmitted infections [STIs] and HIV [32]. Therefore, this underscores the continued need for combined education encouraging the concurrent use of barrier contraceptives, such as condoms [33]. Despite the importance of effective contraceptive counseling, significant barriers persist in accessing ENG implants for adolescents. Young individuals receiving contraceptive care, whether public or private, often face unmet contraceptive needs due to the high costs associated with ENG implants, suggesting that current solutions do not adequately address the economic issue [34]. This highlights the importance of developing policies that facilitate access to safe and effective contraceptive methods regardless of income or access to financial resources.

Cognitive abilities change and mature from adolescence to young adulthood; therefore, counseling strategies must be updated to reflect these changes. It has been found that parental attitudes, especially maternal ones, are a strong determinant in their children's contraceptive choices. It is important to consider the role, beliefs, attitudes, and involvement of parents. The literature suggests that parental involvement can significantly influence adolescents' decisions regarding contraceptive use [35–37]. This emphasizes the importance of considering the role of the family in the contraceptive counseling process, with an approach that respects the adolescent's autonomy while constructively and supportively involving the parents.

Although many adolescents arrive at counseling with a preferred contraceptive method already in mind, only a minority makes decisions completely independently of medical advice [38]. This again underscores the crucial role of healthcare providers in guiding adolescents' contraceptive choices through open and informed dialogue that considers the specific needs and concerns of each individual. Furthermore, adolescents may have limited knowledge about their own bodies and contraception in general. The use of visual aids and anatomical models during counseling sessions can significantly improve understanding of anatomy, physiology, and the methods of contraceptive device insertion, thereby facilitating a more informed and conscious decision-making process [39]. One study highlighted how the use of decision aids or informational videos in an obstetric-gynecological emergency room waiting area can help patients identify factors important to them in choosing a contraceptive method [40,41]. Despite the wide availability of online information, it emerges that 77% of websites do not recommend the use of ENG implants for adolescents, and 16% actively discourage their use [42]. This reflects a lack of positive recommendations and some informational resistance toward these contraceptive methods. However, recent studies show that while messaging interventions such as text message [SMS] campaigns have increased awareness regarding sexual health, they have not had a significant impact on adherence to ENG implants among adolescents [43]. This highlights the need to explore further strategies to improve not only knowledge but also practical adherence to contraceptive methods. Additionally, while online recruitment may reduce costs and be more efficient than clinic-based strategies, it is essential to consider the nuances of social media recruitment to optimize the effectiveness of informational and counseling campaigns [44].

Healthcare providers play a fundamental role in correcting misconceptions about contraceptive methods, providing evidence-based information to promote adolescents' autonomy [45]. They must monitor satisfaction with the chosen method, address any post-initiation concerns, and ensure the option to remove the device if necessary, to improve continuity of use and reduce early dropout rates. Knowledge gaps among healthcare providers regarding the use of ENG implants in adolescents are common and undermine the effectiveness of counseling. In a survey of 4,000 American health centers, high device costs, along with a lack of staff and specific training, were reported as significant barriers to the dissemination of these methods among adolescents [46].

Socio-cultural and economic barriers represent another obstacle to the adoption of ENGs among adolescents [Table 1]. Personal acceptability of the contraceptive method is influenced by social capital, which includes experiences and social relationships that shape individual perceptions and decisions [47]. This includes misconceptions about safety and side effects, stigma associated with contraception among youth, and high device costs. In this context, counselors need to demonstrate competence, reliability, and accessibility, addressing confidentiality issues and actively involving patients in the learning process. Kavanaugh et al. highlight how personalized counseling that considers specific needs and economic barriers could improve the adoption and continuation

of ENGs [48].

Finally, it is important to consider the specific needs of adolescents with chronic conditions, which require particularly thorough contraceptive counseling. Drug interactions and complex medical conditions must be carefully evaluated during counseling to ensure that the chosen contraceptive method is safe and effective for these patients. The vulnerability of obese adolescents to continued weight gain represents an additional risk factor that must be considered, suggesting the exploration of non-obesogenic alternatives. Informing patients at the time of implant insertion about the possibility of bothersome bleeding and available interventions to manage it could facilitate earlier follow-up and greater method acceptance. Lastly, physicians should address potential barriers to the removal of the ENG implant before insertion. When offering the ENG implant, they can support adolescents and young women by providing flexible scheduling, such as after school, late afternoons, or weekends, and organizing such appointments both in hospitals and clinics. It is essential to inform patients about the safety and efficacy of using devices beyond FDA-approved times, if applicable, to facilitate patient-centered decisions about removal timing [37].

Additionally, gender dysphoria, a condition where a person's gender identity does not correspond with the sex assigned at birth, can profoundly affect the well-being and quality of life of transgender adolescents. However, to date, there are no studies specifically addressing the unique challenges and barriers that transgender adolescents face in the context of contraceptive counseling. Nonetheless, it is crucial to recognize that transgender individuals, particularly transmasc adolescents, may encounter significant difficulties accessing reproductive health services, including contraception. This is often due to inadequate training or inexperience among healthcare providers, which can lead to discrimination or even denial of care. Many transmasc adolescents are at risk of unwanted pregnancies and wish to avoid menstruation, so methods like ENG implants may offer valuable options for both pregnancy prevention and menstrual cycle management. It is essential that healthcare professionals are prepared to provide tailored care that respects and affirms gender identity, ensuring equitable and safe access to contraceptive methods for all adolescents (Table 1). Table 1

Barriers to the use of ENG Implants among adolescents
1. Knowledge gaps regarding the device
2. Inadequate training of physicians, both in counseling and proper implant placement
3. Misconceptions about safety and side effects, which may discourage adolescents from using it
4. Socio-Cultural and economic context
5. Stigma associated with contraception among young adolescents
6. Costs related to device purchase
7. Menstrual flow changes, often reported as an undesirable side effect

14. Conclusions

Effective contraceptive counseling is crucial for ensuring that adolescents make informed choices about their contraception. It is important for an adolescent to have open and honest discussions with their healthcare provider about the available options. Providing detailed information on the benefits and side effects of contraceptive methods, such as etonogestrel implants, and addressing specific concerns, such as abnormal bleeding, is fundamental for making an informed choice. The healthcare provider should tailor the counseling based on the adolescent's needs and preferences, considering their medical history and lifestyle. Overcoming economic and socio-cultural barriers is essential for ensuring equitable and comprehensive access to all contraceptive methods. Thorough education and appropriate support can significantly improve adolescent reproductive health and contribute to reducing the rates of unintended pregnancies.

References

- 1. Nexplanon_pi.pdf
- Meirik O, Fraser IS, d'Arcangues C, WHO Consultation on Implantable Contraceptives for Women. Implantable contraceptives for women. Hum Reprod Update. 2003; 9(1): 49–59.
- Nexplanon (etonogestrel) 68 mg impianto per uso sottocutaneo Aggiornamento delle istruzioni di inserimento e di rimozione al fine di minimizzare i rischi di danno neurovascolare e migrazione dell'impianto.
- Moray KV, Chaurasia H, Sachin O, Joshi B. A systematic review on clinical effectiveness, side-effect profile and meta-analysis on continuation rate of etonogestrel contraceptive implant. Reprod Health. 2021; 18(1): 4.
- Group BMJP. FSRH Guideline (February 2021) Progestogen-only Implant. BMJ Sex Reprod Health. 2021; 47(Suppl 1): 1–62.
- Levine JP, Mleczko JA. Etonogestrel Subdermal Contraceptive Implant: Insertion and Removal. In: Heath CB, Sulik SM, editors. Primary Care Procedures in Women's Health: An International Guide for the Primary Care Setting [Internet]. Cham: Springer International Publishing; 2020 [cited 2024 Sep 16]. p. 175–98.
- McNicholas C, Swor E, Wan L, Peipert JF. Prolonged use of the etonogestrel implant and levonorgestrel intrauterine device: 2 years beyond Food and Drug Administration-approved duration. Am J Obstet Gynecol. 2017; 216(6): 586.e1-586.e6.
- Lewis LN, Doherty DA, Hickey M, Skinner SR. Implanon as a contraceptive choice for teenage mothers: a comparison of contraceptive choices, acceptability and repeat pregnancy. Contraception. 2010; 81(5): 421–6.
- Pitts S, Milliren CE, Borzutzky C, Maslyanskaya S, Berg G, Di-Vasta AD. Adolescent/Young Adult Long-Acting Reversible Contraception: Experience from a Multisite Adolescent Medicine Collaborative. J Pediatr. 2022; 243: 158–66.

- Green S, Sheeder J, Richards M. The Etonogestrel Implant in Adolescents: Factors Associated With Removal for Bothersome Bleeding in the First Year After Insertion. J Pediatr Adolesc Gynecol. 2021; 34(6): 825–31.
- Obijuru L, Bumpus S, Auinger P, Baldwin CD. Etonogestrel Implants in Adolescents: Experience, Satisfaction, and Continuation. J Adolesc Health. 2016; 58(3): 284–9.
- Milliren CE, DiVasta AD, Edwards AJ, Maslyanskaya S, Borzutzky C, Pitts S. Contraceptive Implant-Associated Bleeding in Adolescent/Young Adult Clinical Practice: Associated Factors, Management, and Rates of Discontinuation. J Adolesc Health. 2023; 72(4): 583–90.
- Fei YF, Smith YR, Dendrinos ML, Rosen MW, Quint EH. Considerations in Adolescent Use of the Etonogestrel Subdermal Implant: A Cohort Study. Front Reprod Health. 2021; 3: 780902.
- Lazorwitz A, Aquilante CL, Sheeder J, Guiahi M, Teal S. Relationship between patient characteristics and serum etonogestrel concentrations in contraceptive implant users. Contraception. 2019; 100(1): 37–41.
- Tyson N, Lopez M, Merchant M, Postlethwaite D. Subdermal Contraceptive Implant Insertion Trends and Retention in Adolescents. J Pediatr Adolesc Gynecol. 2021; 34(3): 348–54.
- Tsevat D, Mercier R, Bernheimer C, Lin S, Schwartz B. Amenorrhea in adolescents using the etonogestrel contraceptive implant. Contraception. 2024; 133: 110413.
- Romano ME, Braun-Courville DK. Assessing Weight Status in Adolescent and Young Adult Users of the Etonogestrel Contraceptive Implant. J Pediatr Adolesc Gynecol. 2019; 32(4): 409–14.
- Scott N, Silver EJ, Dodson NA, Coupey SM. Does Obesity Influence Body Mass Index Changes in Nulliparous Adolescent Users of Long-Acting Reversible Contraceptives? J Pediatr Adolesc Gynecol. 2021; 34(6): 815–20.
- Batt CE, Sheeder J, Love-Osborne K. Weight Gain Patterns in Adolescent and Young Adult Women With the Etonogestrel Implant: Comparison by Weight Category. J Adolesc Health. 2021; 69(5): 815–23.
- 20. Food and Drug Administration (FDA) Nexplanon Product Label.
- 21. DailyMed NEXPLANON impianto di etonogestrel.
- United Nations Department of Economic and Social Affairs. World Family Planning 2020: Highlights: Accelerating Action to Ensure Universal Access to Family Planning [Internet]. United Nations; 2020.
- Bentsianov SD, Brandi K, Chen P, Shimoni N. A Pilot Study to Understand the Adolescent Pain Experience During Contraceptive Implant Insertion. J Pediatr Adolesc Gynecol. 2021; 34(4): 522–4.
- Callahan DG, Garabedian LF, Harney KF, DiVasta AD. Will it Hurt? The Intrauterine Device Insertion Experience and Long-Term Acceptability Among Adolescents and Young Women. J Pediatr Adolesce Gynecol. 2019; 32(6): 615–21.

- Boos MD, Ryan ME, Milliren C, Golub S, Maslyanskaya S, Escovedo M, et al. Relationship between long-acting reversible contraception and acne in a cohort of adolescents and young adults. Pediatr Dermatol. 2024; 41(4): 628–34.
- Long-Acting Reversible Contraception Implants and Intrauterine Devices [Internet]. [cited 2024 Aug 26].
- Buyers E, Sass AE, Severn CD, Pyle L, Cree-Green M. Twelvemonth Continuation of the Etonogestrel Implant in Adolescents with Polycystic Ovary Syndrome. J Pediatr Adolesc Gynecol. 2021; 34(1): 33–9.
- Giraudo F, Salinas A, Merino PM, Iñiguez G, López P, Castro A, et al. Subdermal Progestin Implant and an Oral Combined Hormonal Contraceptive in Youth with Type 1 Diabetes. J Pediatr Adolesc Gynecol. 2024; 37(2): 177–83.
- 29. Family planning/contraception methods.
- Secura GM, Madden T, McNicholas C, Mullersman J, Buckel CM, Zhao Q, et al. Provision of No-Cost, Long-Acting Contraception and Teenage Pregnancy. N Engl J Med. 2014; 371(14): 1316–23.
- Eeckhaut MCW, Fitzpatrick K. Are LARC Users Less Likely to Use Condoms? An Analysis of U.S. Women Initiating LARC in 2008-2018. Womens Health Issues. 2022; 32(5): 431–9.
- Bachorik A, Friedman J, Fox A, Nucci AT, Horowitz CR, Diaz A. Adolescent and young adult women's knowledge of and attitudes toward etonogestrel implants. J Pediatr Adolesc Gynecol. 2015; 28(4): 229–33.
- Rosenthal MA, McQuillan SK. Adolescent contraception. CMAJ. 2021; 193(31): E1218.
- 34. Inthavong S, Pantasri T, Morakote N, Muangmool T, Piyamongkol W, Pongsatha S, et al. Change of contraceptive preference after the free-LARC program for Thai teenagers. BMC Womens Health. 2022; 22(1): 211.
- Pritt NM, Norris AH, Berlan ED. Barriers and Facilitators to Adolescents' Use of Long-Acting Reversible Contraceptives. J Pediatr Adolesc Gynecol. 2017; 30(1): 18–22.
- 36. Promoting Healthy Sexual Development and Sexual, CDC-Reproductive Healthity [Internet]. [cited 2024 Aug 6].
- Hansen RTB, Arora KS. Consenting to invasive contraceptives: an ethical analysis of adolescent decision-making authority for long-acting reversible contraception. J Med Ethics. 2018; 44(9): 585–8.

- Cohen R, Sheeder J, Kane M, Teal SB. Factors Associated With Contraceptive Method Choice and Initiation in Adolescents and Young Women. J Adolesc Health. 2017; 61(4): 454–60.
- Berlan E, Valenti O, Long W, Toth C, Abenaim A, Maciejewski H, et al. Practice Facilitation Improves Adolescent Reproductive Health Preventive Services in Primary Care. Pediatrics. 2022; 149(1): e2020035774.
- Vayngortin T, Bachrach L, Patel S, Tebb K. Adolescents' Acceptance of Long-Acting Reversible Contraception After an Educational Intervention in the Emergency Department: A Randomized Controlled Trial. West J Emerg Med. 2020; 21(3): 640–6.
- Santibenchakul S, Thanativakul K, Jaisamrarn U. An educational video on long-acting reversible contraception as a counseling tool for postpartum adolescents. Contracept Reprod Med. 2022; 7(1).
- Harris K, Byrd K, Engel M, Weeks K, Ahlers-Schmidt CR. Internet-Based Information on Long-Acting Reversible Contraception for Adolescents. J Prim Care Community Health. 2016; 7(2): 76–80.
- 43. Rinehart DJ, Leslie S, Durfee MJ, Stowell M, Cox-Martin M, Thomas-Gale T, et al. Acceptability and Efficacy of a Sexual Health Texting Intervention Designed to Support Adolescent Females. Acad Pediatr. 2020; 20(4): 475–84.
- Barney A, Rodriguez F, Schwarz EB, Reed R, Tancredi D, Brindis CD, et al. Adapting to Changes in Teen Pregnancy Prevention Research: Social Media as an Expedited Recruitment Strategy. J Adolesc Health. 2021; 69(2): 349–53.
- Hubacher D. Long-acting reversible contraception acceptability and satisfaction is high among adolescents. BMJ Evid-Based Med. 2017; 22(6): 228–9.
- Bornstein M, Carter M, Zapata L, Gavin L, Moskosky S. Access to long-acting reversible contraception among US publicly funded health centers. Contraception. 2018; 97(5): 405–10.
- Berlan ED, Richards MJ, Vieira CS, Creinin MD, Kaunitz AM, Fraser IS, et al. Best Practices for Counseling Adolescents about the Etonogestrel Implant. J Pediatr Adolesc Gynecol. 2020; 33(5): 448–54.
- Kavanaugh ML, Pliskin E, Hussain R. Associations between unfulfilled contraceptive preferences due to cost and low-income patients' access to and experiences of contraceptive care in the United States, 2015–2019. Contracept X. 2022; 4.